


NSMU Scientific Library

INFECTIOUS DISEASES






Electronic textbooks for foreign students Online-platform "Jaypeedigital" Sahadulla, MI. Comprehensive Textbook of Infectious Diseases/MI Sahadulla, Sayenna A Uduman. – 2nd ed. – New Delhi; London: Jaypee Brothers Medical Publishers (P) Ltd, 2020. – 534 p.




This book consists of 30 chapters which include infectious disease subspecialty role in Indian healthcare settings, antibiotic strategies in the era of multidrug resistance, febrile illnesses and pictorial skin rashes, lingering fever beyond malaria in Indian healthcare settings, mosquitoborne malarial and viral diseases, viral hemorrhagic fevers, skin and soft tissue infections in adults/children, infectious diseases of the head and neck, pulmonary infections: adults and childhood, etc. Each chapter is amply illustrated with photographs and figures provide unparalleled visual guidance.

Sahadulla, MI. Concise Handbook of Infectious Diseases/MI Sahadulla. – 1st ed. – New Delhi; London: Jaypee Brothers Medical Publishers (P) Ltd, 2018. – 288 p.




This book comprises of total 29 chapters. Beginning with an overview, the chapters provide in depth coverage of different types of infectious diseases, from mosquito and tick-borne conditions, human and animal bites, and mycobacterial infections, to viruses, parasites, tuberculosis, meningitis, and much more. Complete chapters are dedicated to hospital-acquired infections and infections in transplant recipients. The last chapter presents a brief discussion on principles and practice of vaccinology.

IAP Textbook of Pediatric Infectious Diseases/Digant D Shastri, Ritabrata Kundu, Jaydeep Choudhury, Vijay Yewale. – 3rd ed. – New Delhi; London: Jaypee Brothers Medical Publishers (P) Ltd, 2023. – 899 p.




This book includes the common infections we face in our country including the tropical infectious diseases. This book comprised of 10 sections that mainly focus on general topics, diagnosis and management, fever, common systemic infections, common bacterial infections, common viral infections, protozoal, parasitic and fungal infections, other infections, vaccines and immunization, and miscellaneous topics, which are further divided into chapters.

Kalra, Ajay. Case-based Reviews in Pediatric Infectious Diseases/Ajay Kalra, Vipin M Vashishtha. – 1st ed. – New Delhi; London: Jaypee Brothers Medical Publishers (P) Ltd, 2021. – 254 p.



This book consists of 24 chapters that focus on child with fever for three months, approach to a child having fever with coma, a child with recurrent fever, fever beyond one week, prolonged and confusing fevers in children, fever with splenomegaly, an infant with cataract and positive IgM rubella, neurocysticercosis in children, case-based scenarios in rickettsial infection, approach to a case of matted lymphadenopathy, pediatric septic shock, and adolescent immunization. Each chapter covers a different condition with emphasis on assessment and treatment. Each topic begins with a clinical case followed by step by step instruction on history taking, examination and investigation, diagnosis, and management. The thorough text is further enhanced by clinical photographs, illustrations and tables.


Textbook of Pediatric Infectious Diseases/Vijay N Yewale, Ritabrata Kundu, A Parthasarathy [et al.]. – 2nd ed. – New Delhi; London: Jaypee Brothers Medical Publishers (P) Ltd, 2019. – 698 p.



This book consists of 10 chapters, which include general topics, diagnosis and management, common systemic infections, common bacterial infections, common viral infections, protozoal, parasitic and fungal infections, emerging infections, IAP guidelines/protocols, vaccines and immunization, and miscellaneous topics. This book is useful not only to the practicing pediatricians but also to the students.


Chapter-03 Common Systemic Infections
Chapter-04 Common Bacterial Infections
Chapter-05 Common Viral Infections
Chapter-06 Protozoal, Parasitic and Fungal Infections
Chapter-07 Emerging Infections

Anoop, Verma. PAI Textbook of Pediatrics/Anoop Verma, KP Sarbhai. – 1st ed. – New Delhi; London: Jaypee Brothers Medical Publishers (P) Ltd, 2022. – 714 p.




The textbook has been published under the banner of Pediatric Association of India (PAI). It is focused on the need of common pediatricians, undergraduates, postgraduates, specialists and super-specialists. This book comprised of 16 sections that mainly focuses on triage, nutritional diseases, neonatology, vaccinology, infectious diseases, gastroenterology, hematology-oncology, respiratory system, neurology, cardiology, nephrology, endocrinology, rheumatology, genetic disorders, dermatology, and miscellaneous, which are further divided into 175 chapters.

PG Textbook of Pediatrics. 3 Volumes/Piyush Gupta, PSN Menon, Siddarth Ramji, Rakesh Lodha. – 3rd ed. – New Delhi [etc.]: Jaypee Brothers Medical Publishers (P) Ltd, 2022. – 3740 p.



Introduction to pediatrics, basic sciences, intensive care and emergencies the newborn infant, the child, and the adolescent, infectious disorders, systemic pediatrics, social issues in child health are described with systemic arrangements in that 10 major parts. In this edition, new chapters added on ethical issues, sustainable development goals (SDG), microbiome, dengue vaccines, antiviral drugs, esophageal motility disorders, microcephaly, infantile tremor syndrome and drug therapy for rheumatic disorders.


Partha's Comprehensive Manual for Pediatric and Adolescent Practice/A Parthasarathy, Anupama S Borker, Alok Gupta [et al.]. – 1st ed. – New Delhi; London: Jaypee Brothers Medical Publishers (P) Ltd, 2020. – 904 p.



In this book, the entire range of pediatrics from newborn to adolescence and the subspecialties including investigations and procedures have been presented in case scenario format. This book consists of 30 chapters, which include newborn, growth and development, nutrition, infectious diseases, immunization, gastroenterology, neurology, cardiology, pulmonology, nephrology, urology, hematology, otorhinolaryngology, ophthalmology, orthopedics, endocrinology, metabolic disorder, emergency medicine, learning disabilities, miscellaneous diseases.

Chapter-04A Infectious Diseases


Atlas of Pediatric Infectious Diseases/A Parthasarathy, Rohit C Agrawal, Ritabrata Kundu, Vijay N Yewale, Jaydeep Choudhury [et al.]. – 1st ed. – New Delhi; London [etc.]: Jaypee Brothers Medical Publishers (P) Ltd, 2013. – 186 p.



The chapters here, deals with various infectious diseases with clear demarcated subsections, excellent and rare pictures of pediatric infectious diseases commonly and uncommonly seen in the office practice in the form of a beautiful atlas, which indeed serves as a ready-reckoner for a practitioner in his busy schedule. The infections have been classified as per the organ systems. Each image is accompanied by a brief and precise description of the clinical feature as well as suggested management for the same.


Atlas presenting more than 400 full colour photographs and illustrations enabling clinicians to recognise, understand, diagnose and manage clinical problems caused by infectious diseases in children.

Textbook of Pediatric Infectious Diseases/A Parthasarathy, Rohit Agrawal, Ritabrata Kundu, Jaydeep Choudhury [et al.]. – 1st ed. – New Delhi; London: Jaypee Brothers Medical Publishers (P) Ltd, 2013. – 640 p.




It has been designed to be useful to both students and practicing pediatricians. The book provides an outline about the mechanism of bacterial infection and drug resistance with precautions to be taken both in hospital and office practice to prevent infection. A section has been devoted to basic investigation for the diagnosis of infectious diseases. General topics like infections without focus and those associated with rashes have been included. Besides individual infectious diseases, we have also taken care to include healthcare associated infections and infections in immunocompromised. A section has also been devoted to vaccines, which play a very important role in the prevention of infection.

IAP Textbook of Tropical Diseases / Raju C Shah, Piyush Gupta, S Balasubramanian [et al.]. – 1st. – New Delhi; London: Jaypee Brothers Medical Publishers (P) Ltd, 2020. – 776 p.




The aim of this Indian Academy of Pediatrics (IAP) textbook is to focus on the tropical disease. This book has been made as comprehensive as possible with 14 sections which deals with different aspects of tropical diseases with special reference to India. It covers all the important topics, arranging them systematically starting from epidemiology, nutritional disorders, neonatal problems, infectious diseases, noncommunicable diseases, pediatric subspecialties, accident and poisoning, emergencies and intensive care, environmental issues and certain neglected tropical diseases of our country. The book will be equally useful to the practitioners, faculty, and students of pediatrics and will provide a new vision to look at these disorders.

Dutta, Tarun Kumar. Emerging & Re-emerging Infectious Diseases/Tarun Kumar Dutta, Subhash Chandra Parija, Jamini Kanta Dutta. – 1st ed. – New Delhi [etc.]: Jaypee Brothers Medical Publishers (P) Ltd, 2012. – 234 p.



The book titled "Emerging and Re-emerging Infectious Diseases" is divided into two sections A and B. Section A describes general aspects like preventing the communicable diseases; management and prevention of disaster-related communicable diseases; terrorism and bioterrorism is defined as the use of harmful chemicals, pathogenic microbes or plant or microbial toxins as weapons of terrorism; infectious diseases that are caused by travelling and recreation; diseases that are transmitted by transfusion like blood transfusion and transplantation and prevention and control of hospital infections. Section B discusses different infectious diseases.

Textbook of Emergency Medicine: Including Intensive Care & Trauma. 2 Volumes / Devendra Richhariya, Bhawana Sharma. – 2nd ed. – New Delhi; London: Jaypee Brothers Medical Publishers (P) Ltd, 2022. – 1862 p.



Textbook of Emergency Medicine is a comprehensive emergency medicine book which includes trauma and intensive care management covering all aspects of emergency medicine like prehospital care, in-hospital care, infectious disease, toxicology, trauma, care of critically ill patient in emergency department, and management of mass casualty.

Chapter-186 Tropical Infections in Travelers

Chapter-187 Zoonotic Infections

Chapter-188 Tetanus

Chapter-189 Dengue Fever


Chapter-190 Malaria

Chapter-191 Tuberculosis

Chapter-192 Rabies

Chapter-196 HIV Infections


Mehta, Yatin. Textbook of Critical Care/ Yatin Mehta, Jeetendra Sharma, Chitra Mehta. – 2nd ed. – New Delhi; London: Jaypee Brothers Medical Publishers (P) Ltd, 2022. – 1106 p.



Critical Care is one of the most important medical specialties as it deals with critically ill patients who are at a risk of, or are recovering from conditions that may be life threatening. Section 11 deals with bacterial, viral, fungal, rickettsial infections, including community-acquired and nosocomial.

Chapter-96 Tropical Infections in the Intensive Care Unit Chapter-97 Acute Viral Syndrome in ICU Chapter-101 HIV Infection in Critical Care


Golwalla, Aspi F. A. Handbook of Emergencies/Aspi F Golwalla, Sharukh A Golwalla. – 9th ed. – New Delhi; London: Jaypee Brothers Medical Publishers (P) Ltd, 2019. – 581 p.



This handbook focuses on emergencies in day-to-day practice. This pocketbook covers in brief the diagnosis and management of common and some not so common emergencies encountered in day-to-day practice by the clinicians. This book consists of 29 chapters. This widely appreciated pocket book is a must for both the family physicians and even senior medical students both undergraduates and postgraduates.


Chapter-14 Emergencies in Tropical and Infectious Diseases

Sachdeva, Anupam. Handbook on Falciparum Malaria/Anupam Sachdeva, Nita Radhakrishnan, Manas Kalra. – 1st ed. – New Delhi; London: Jaypee Brothers Medical Publishers (P) Ltd, 2014. – 248 p.



The book "Handbook on Falciparum Malaria" discusses about the overview, etiology, pathogenesis, clinical features of falciparum malaria. This book has chapters detailing the treatments and side effects of antimalarial therapy. This book also highlights the recommendations for obstetric management specific to malaria infection in pregnancy (RCOG GREEN-top guideline) and mentions all details related to management of maternal infections during pregnancy. This book also has selected chapters highlighting cerebral malaria, prevention strategies, laboratory and serological diagnosis.


IADVL Atlas of Dermoscopy/Balachandra S Ankad, Yasmeen J Bhat, Kinjal D Rambhia. – 1st ed. – New Delhi; London: Jaypee Brothers Medical Publishers (P) Ltd, 2022. – 284 p.



The IADVL Atlas of Dermoscopy has been framed to encompass all the entities in the field of dermoscopy. It includes all the topics which are relevant in the Indian scenario, to the academicians, practicing dermatologists as well as the dermatology residents. The high-quality dermoscopy images from the Indian skin will be of utmost help to the readers in understanding the dermoscopic patterns and structures.

Chapter-07 Infectious Diseases

Vaishnavi, Chetana. Infections of the Gastrointestinal System/Chetana Vaishnavi. – 1st ed. – New Delhi [etc.]: Jaypee Brothers Medical Publishers (P) Ltd, 2013. – 644 p.



This book Infections of the Gastrointestinal System deals with various types of infections. Infections of the GI system can be caused by all kinds or organisms inclusive of bacteria, viruses, parasites and, at times, by fungi. Thus, infections of the GI system are an important aspect of clinical practice as they are widespread in countries with poor hygiene and sanitation. The book deals not only with those agents responsible for infections in the GI tract, but also with those affecting the biliary tree, the liver, the pancreas and the peritoneum.

Information about accesses to electronic resources:
Scientific Library, section—Electronic Resources
http://www.nsmu.ru/lib/en/external/

NSMU Scientific Library http://www.nsmu.ru/lib/en/



Jaypeedigital

https://www.jaypeedigital.com/home



Information is prepared by chief librarian Letovaltseva Elena Vasilevna